
# The Right Way to Play Bridge: A Comprehensive Guide for Beginners and Advanced Players

Bridge is a classic card game that combines strategy, skill, and partnership. It's enjoyed by millions of people worldwide and has been a staple of social gatherings and tournaments for centuries. This comprehensive guide will provide you with all the knowledge and techniques you need to master the game, from the basics to advanced strategies.



#### Right Way to Play Bridge by Paul Mendelson

★ ★ ★ ★ 4.5 out of 5Language : EnglishFile size : 1291 KBText-to-Speech : EnabledScreen Reader : SupportedEnhanced typesetting : EnabledPrint length : 240 pages



#### The Basics of Bridge

Bridge is played by four players in two partnerships. The deck consists of 52 cards, with 13 cards in each suit (spades, hearts, diamonds, and clubs). The cards are ranked from high to low: Ace (highest), King, Queen, Jack, 10, 9, 8, 7, 6, 5, 4, 3, 2.

The objective of bridge is to be the first partnership to win 100 points. Points are scored by taking tricks (winning cards) during the play of a hand.

#### The Bidding Phase

The game begins with a bidding phase, where players make bids to indicate how many tricks they think their partnership can take. The highest bidder becomes the declarer, and their partner becomes the dummy. The other two players become the defenders.

### **Bidding System**

Bridge uses a complex bidding system to communicate between partners. Each bid consists of a suit and a number. The suit indicates the suit that the player expects to lead with, and the number indicates the number of tricks they believe their partnership can take.

### **The Play Phase**

Once the bidding is complete, the play phase begins. The declarer plays the first card, and the other players take turns playing a card. The highest card of the suit led wins the trick, unless a trump card is played.

#### **Declarer Play**

As the declarer, your goal is to take as many tricks as you bid. You must play strategically to avoid losing tricks to the defenders. Consider the following techniques:

\* Suit Preference: Lead with your strongest suit first. \* Ruffing: Use a trump card to win a trick when you cannot follow suit. \* Finessing: Play a lower card to force the defenders to play a higher card, which you can then win.

# **Defense Techniques**

As the defender, your goal is to prevent the declarer from taking tricks. You can use the following techniques:

\* **Blocking:** Lead with a card that blocks the declarer's suit. \* **Overtricks:** Take more tricks than the declarer bid, which costs them points. \* **Ruffing:** Use your trump cards to win tricks and disrupt the declarer's plans.

# **Advanced Strategies**

Once you have mastered the basics, you can explore more advanced strategies to improve your bridge game. These include:

- \* **Contests:** Preemptive bids that force the opponents to bid higher or pass.
- \* **Doubletons:** Holding only two cards in a suit. \* **Echoes:** Showing two or more cards in a suit to support your partner's bid. \* **Signals:** Subtle cues you can give your partner during play to communicate information.

# **Tournament Play**

If you enjoy playing bridge, you may want to consider entering tournaments. Tournaments are a great way to test your skills against other players and win prizes. The most prestigious bridge tournament in the world is the World Bridge Series, held every four years.

# **Bridge Etiquette**

Like any card game, bridge has its own set of etiquette rules. These rules ensure that the game is played in a respectful and enjoyable manner.


Some important etiquette guidelines include:

\* Be respectful: Treat your opponents and partner with courtesy. \* Avoid talking during play: Pay attention to the game and avoid distracting other

players. \* **Declare your bids clearly:** Make sure your bids are audible and unambiguous. \* **Follow the rules:** Know and abide by the official bridge rules.

Bridge is a challenging and rewarding game that can be enjoyed by people of all ages and skill levels. With practice and dedication, you can master the art of bridge and become a formidable player. Whether you're just starting out or an experienced player looking to improve your game, this comprehensive guide has provided you with the knowledge and strategies you need to succeed.

So, gather your friends or find a bridge club near you, and start experiencing the thrill of this classic card game today!



#### Right Way to Play Bridge by Paul Mendelson

↑ ↑ ↑ ↑ 4.5 out of 5

Language : English

File size : 1291 KB


Text-to-Speech : Enabled

Screen Reader : Supported

Enhanced typesetting : Enabled


Print length : 240 pages





# 79 ESL Activities, Games, and Teaching Tips for Big Classes (20+ Students)

Teaching large ESL classes can be a challenge, but it's definitely possible with the right strategies. Here are 79 ESL activities, games, and...



# Morgenstern: A Classic Tale of True Love and High Adventure

Morgenstern is a classic tale of true love and high adventure. Set in a medieval world, the story follows the journey of Morgenstern, a young...