
All You Need to Know to Construct Rigs That Work for All Types of Trout Flies

Fly fishing is an enjoyable and rewarding experience that can be enjoyed by anglers of all skill levels. One of the most important aspects of fly fishing is choosing the right rig. A well-constructed rig can help you present your fly in a way that is more likely to attract fish.

There are many different types of rigs that you can use for trout fishing. The best rig for you will depend on the specific conditions you are fishing. In this article, we will discuss the different types of rigs and how to construct them.

Types of Rigs

There are three main types of rigs that are commonly used for trout fishing:



Trout Rigs & Methods: All You Need to Know to Construct Rigs That Work for All Types of Trout Flies & the Most Effective Fishing Methods for Catching More

★ ★ ★ ★ 4.3 out of 5
Language : English
File size : 11312 KB
Text-to-Speech : Enabled
Word Wise : Enabled
Print length : 336 pages

& Larger Trout by Dave Hughes



Dry fly rigs are used to present dry flies on the surface of the water.

- Nymph rigs are used to present nymphs below the surface of the water.
- Streamer rigs are used to present streamers behind a lure or baitfish.

Dry Fly Rigs

A dry fly rig is composed of a leader, tippet, and dry fly. The leader is a length of line that connects the tippet to the fly line. The tippet is a length of line that connects the leader to the fly. The fly is the artificial insect that you are using to attract fish.

The length and weight of the leader and tippet will depend on the size of the fly you are using and the depth of the water you are fishing. A longer leader will help to keep the fly away from the line, which can make it more difficult for the fish to see. A heavier tippet will help to keep the fly from sinking too deep in the water.

When constructing a dry fly rig, it is important to use a knot that will not weaken the line. The most commonly used knot for this purpose is the clinch knot.

Nymph Rigs

A nymph rig is composed of a leader, tippet, and nymph. The leader is a length of line that connects the tippet to the fly line. The tippet is a length of line that connects the leader to the nymph. The nymph is the artificial insect that you are using to attract fish.

The length and weight of the leader and tippet will depend on the size of the nymph you are using and the depth of the water you are fishing. A longer leader will help to keep the nymph away from the line, which can make it more difficult for the fish to see. A heavier tippet will help to keep the nymph from sinking too deep in the water.

When constructing a nymph rig, it is important to use a knot that will not weaken the line. The most commonly used knot for this purpose is the clinch knot.

Streamer Rigs


A streamer rig is composed of a leader, tippet, and streamer. The leader is a length of line that connects the tippet to the fly line. The tippet is a length of line that connects the leader to the streamer. The streamer is the artificial fish or baitfish that you are using to attract fish.

The length and weight of the leader and tippet will depend on the size of the streamer you are using and the depth of the water you are fishing. A longer leader will help to keep the streamer away from the line, which can make it more difficult for the fish to see. A heavier tippet will help to keep the streamer from sinking too deep in the water.

When constructing a streamer rig, it is important to use a knot that will not weaken the line. The most commonly used knot for this purpose is the clinch knot.

Choosing the right rig is an important part of fly fishing. A well-constructed rig can help you present your fly in a way that is more likely to attract fish. In this article, we have discussed the different types of rigs and how to construct them.

By following the tips in this article, you can construct rigs that will work for all types of trout flies.



Trout Rigs & Methods: All You Need to Know to Construct Rigs That Work for All Types of Trout Flies & the Most Effective Fishing Methods for Catching More

& Larger Trout by Dave Hughes

★★★★ 4.3 out of 5

Language : English

File size : 11312 KB

Text-to-Speech : Enabled

Word Wise : Enabled


Print length : 336 pages





79 ESL Activities, Games, and Teaching Tips for Big Classes (20+ Students)

Teaching large ESL classes can be a challenge, but it's definitely possible with the right strategies. Here are 79 ESL activities, games, and...



Morgenstern: A Classic Tale of True Love and High Adventure

Morgenstern is a classic tale of true love and high adventure. Set in a medieval world, the story follows the journey of Morgenstern, a young...